

#### **GOVERNMENT OF KARNATAKA**

### **DEPARTMENT OF HEALTH & FAMILY WELFARE**

#### COVID-19

#### **MEDIA BULLETIN**

#### DATE: 29.12.2022

The first case of Corona Virus infection, which has caused a pandemic resulting in catastrophic health implications and human miseries throughout the globe, was detected in state on 08.03.2020. It was a case of international traveler returning to Bengaluru Urban.

A robust surveillance system with elaborate contingency plan is in place for limiting the spread of the disease.

In the fight against COVID-19 pandemic an effective intervention in the form of COVID vaccination has been implemented in Karnataka since January 16<sup>th</sup> 2021 as per Government of India operational guidelines.

The state is addressing the ongoing challenge of COVID 19 through the 5 pillars of Management i.e., "Test- Track- Treat- Vaccinate and Adherence to COVID Appropriate Behaviour".

1	Today's Discharges	24
2	Total Discharges	4030335
3	Today's Tests Conducted	13892
4	Total Tests Conducted	69690895
5	New Cases Reported Today (28.12.2022, 00:00 to 23:59)	56
6	Total Active Cases	1307
7	Today's Deaths Reported	0
8	Total Covid Deaths	40265
9	Total Positive Cases	4071949
10	Positivity Rate for the day (28.12.2022, 00:00 to 23:59)	0.42%
11	Weekly Total Positivity Rate <sup>#</sup>	0.84%
12	Case Fatality Rate (CFR) for the day (28.12.2022, 00:00 to 23:59)	0.00
13	Weekly Case Fatality Rate#	0.00

# From 23-12-2022 to 29-12-2022

		CUMULATIVE						
SI. No	Intl Airport	No of Intl flights	No of passengers	Passenger tested	Result Recived	Positive Reports	Positive (Dec - 2022)	Positive since 2020
1	Bengaluru	29	5949	114	108	3	22	3597
2	Managaluru	5	543	14	0	0	0	678

	Particulars	Cumulative
Α	Total Passengers screened at Air ports	2102172
В	Total Passengers tested at Airports	66798









COVID-19 Vaccination coverage report as on 29.12.2022 (3:30 PM)  Source: CoWIN Portal district wise report									
	Day 712 (till 3:30 PM)	Cumulative (16.01.2021 to 29.12.2022							
Achievement of HCW 1st dose	2	766595							
Achievement of HCW 2nd dose	4	766875							
Achievement of HCW Precaution Dose	86	533508							
Achievement of FLW 1st dose	1	946319							
Achievement of FLW 2nd dose	4	949198							
Achievement of FLW Precaution Dose	93	598044							
Achievement of 12-14 years 1st dose	62	2324668							
Achievement of 12-14 years 2nd dose	27	2150085							
Achievement of 15-17 years 1st dose	85	2814839							
Achievement of 15-17 years 2nd dose	360	2713215							
Achievement of 18-44 years 1st dose	281	29384554							
Achievement of 18-44 years 2nd dose	478	29526239							
Achievement of 44-59yrs 1st dose	47	11599190							
Achievement of 44-59yrs 2nd dose	45	11767782							
Achievement of above 60 years 1st dose	18	7320419							
Achievement of above 60 years 2nd dose	22	7446263							
Achievement of 18+ years Precaution Dose	10745	5738377							
Achievement of 60+ years Precaution Dose	1017	3596290							
Achievement of > 45 years 1st dose	65	18919609							
Achievement of > 45 years 2nd dose	67	19214045							
Total 1st dose administered	496	55156584							
Total 2nd dose administered	940	55319657							
Total Precaution Doses administered	11941	10466219							
Total Achievement	13377	120942460							
Severe AEFIs	0	2							
Serious AEFIs	0	23							

# **LABORATORY DATA**

## Test done details -28-12-2022

Date	Rapid Antigen Detection Test	RT PCR & Other methods	Total Test		
Today	4380	9512	13892		
Cumulative Total (For 2022- till today)	3153383	9950090	13103473		
Cumulative Total (For year 2021)	6954678	35436679	42391357		
Cumulative Total (for year 2020)	3726803	10469262	14196065		
Cumulative Total (Tilldate)	13834864	55856031	69690895		

	Genome Sequencing COVID -19 Variants identified till date.										
61		March 20	21- Dec-2021	Jan-202	2- Oct-2022	N	ov-22	Grand Total			
SI. No.	VoC/VoI	VOC reported	% contribution	VOC reported	% contribution	VOC reported	% contribution	VOC reported	% contribution		
1	Alpha	156	3.50%	-	-	-		156	0.81%		
2	Beta	8	0.20%	-	-	-		8	0.04%		
3	Delta & its Sublineages	4027	90.70%	599	4.20%	0	0.00%	4626	24.20%		
4	Others (ETA/kappa/pango)	184	4.10%	683	4.80%	296	57.60%	1163	6.09%		
5	Omicron	66	1.50%	12852	90.90%	217	42.30%	13135	68.81%		
5a	i. BA1.1.529	62	93.90.%	1808	14.00%	0	0.00%	1870	14.23%		
5b	ii. BA1	4	6.10%	132	1.00%	0	0.00%	136	1.00%		
5c	iii. BA2	-		9681	75.30%	197	90.70%	9878	75.20%		
5d	iV. BA3*	-	-	19	0.14%	0	0.00%	19	0.14%		
5e	V. BA4*	-	-	102	0.79%	0	0.00%	102	0.77%		
5F	VI. BA5*	-	-	1110	8.60%	20	9.21%	1130	8.60%		
	Total	4441		14134		513		19088			

<sup>\*</sup>Data received from SSU.









## **Programmatic Updates**

## Mental Health Counselling Data (held on 28.12.2022)

No of patients counselled	Cumulative No of patients counselled
49	2807061

1	Karnataka has operationalised State Control Room & District Control Room for real time monitoring, address COWIN portal issues, AEFI queries and media scanning.
02	"Corona Watch" Mobile AP-P- can be downloaded from <a href="https://covid19.karnataka.gov.">https://covid19.karnataka.gov.</a> inIn this app you can see
	the spots visited by Positive Patients up to 14 days Prior to testing Positive. Also, it shows the nearest First
	Respondent Hospitals and Helpline numbers.
03	During the COVID-19 lockdown period, for assisting public on fever, cold, cough & respiratory
	Problems a unique helpline Number 14410 called "Apthamitra" has been started by Government of
	Karnataka. 210 lines have been reserved for receiving calls of COVID-19.
04	To know the Result of the Covid test using SRF ID, please followthe link-
	https://www.covidwar.karnataka.gov.in/service1

Appeal to Public: Any individual who has been in personal contact with COVID-19 infected person must remain in Home Isolation irrespective of having any symptoms or not. Also, should self-notify if symptomatic to nearest Government Hospital or free call "Aptamitra" Helpline 14410. Follow COVID appropriate behavior such as maintain personal hygiene, wear mask covering both nose and mouth, use tissue paper/handkerchief while coughing or sneezing, frequently wash hands with soap and water or use hand sanitizer, maintain social distance and avoid attending mass social gatherings etc.,

Help us to Help you ←-----Stay Home, Be Safe
Let us fight COVID-19 together

All the Guidelines and Advisories are available at State Health and Family Welfare Department Website:

https://karunadu.karnataka.gov.in/hfw/kannada/Pages/covid-19.aspx


Govt. of Karnataka Official COVID-19 Information Website:

http://covid19.karnataka.gov.in



Date: 29-12-2022








## **COVID-19 Vaccination Program Information:**

	District wise COVID-19 vaccination coverage  Cumulative till 29.12.2022, 3:30 PM (Source: District wise coverage in CoWIN Portal)																				
	District	Achievem	ent Health C	are Worker	25020	ent Front L	V 18. W	Achievem	2022, 3: ent of 12-14 ears	Achieveme	ent of 15-17 ears	Achievem	ent of 18-44 ars	000	of 45+ years	Achievement of 18+ years	Achievement of 60+ years		Total A	chievement	
il.No.		1st Dose	2nd Dose	Precaution Dose	1st Dose	2nd Dose	Precaution Dose	1st Dose	2nd Dose	1st Dose	2nd Dose	1st Dose	2nd Dose	1st Dose	2nd Dose	Precaution Dose	Precaution Dose	1st Dose	2nd Dose	Precaution Dose	Total Doses Administered
1	BBMP	210408	207193	97181	382016	373503	141441	297028	254064	360785	353209	5754083	5656522	2677277	2641670	719758	393670	9681597	9486161	1352050	20519808
2	Belagavi	44526	44843	37984	69151	69201	55691	188091	177662	232770	227479	2092788	2140466	1438556	1477472	341667	286799	4065882	4137123	722141	8925146
3	Mysore	40374	40869	26504	36040	36577	21274	109409	108266	135301	134843	1388620	1406865	1035390	1055070	426789	205595	2745134	2782490	680162	6207786
4	Bellary	22179	22583	19841	21521	21518	14372	126598	119997	157163	151391	1304506	1324182	749083	770162	353067	137215	2381050	2409833	524495	5315378
5	Tumkur	22969	23062	19766	20663	21941	14394	90168	81739	100643	96622	1077183	1076904	914838	927507	154616	109159	2226464	2227775	297935	4752174
6	Kalaburgi	23724	24003	13818	25976	26070	17096	120383	105082	151074	129021	1159237	1183252	658526	685714	110247	73227	2138920	2153142	214388	4506450
7	Vijayapura	16706	16988	12385	27564	27572	23725	100525	98473	118084	106895	1036354	1015392	640288	644935	214188	120283	1939521	1910255	370581	4220357
Ж	Dakshina Kannada	50261	48851	29850	14148	14561	12155	71764	67971	95997	95016	946186	954739	707613	712532	98373	86573	1885969	1893670	226951	4006590
9	Dharwad	22160	22248	19622	18316	18845	19942	74375	64792	84019	79552	902620	906887	567482	582415	170862	92383	1668972	1674739	302809	3646520
10	Hassan	17500	17787	14052	18294	18897	13664	51464	49004	60600	58065	734144	741268	610296	623254	214573	183554	1492298	1508275	425843	3426416
11	Mandya	15343	15590	13928	14440	15036	13513	54427	51484	60329	59903	691495	715162	633259	653011	213148	180558	1469293	1510186	421147	3400626
12	Bagalkot	18111	18316	13447	26214	26178	13546	81910	71988	93023	88330	840922	835558	538083	543628	97202	86419	1598263	1583998	210614	3392875
13	Raichur	14963	15288	13220	11492	11941	12049	86775	82066	82570	80990	873873	880966	465331	475040	174397	74437	1535004	1546291	274103	3355398
14	Bangalore Urban	35048	34239	20695	28904	30694	28716	56462	50752	62260	61164	949513	927753	388555	377236	202084	64678	1520742	1481838	316173	3318753
15	Chitradurga	13631	14279	14802	29997	29674	32857	60740	54835	75402	73254	700709	706508	541108	549349	128632	129969	1421587	1427899	306260	3155746
16	Shimoga	23171	22797	13599	18194	18047	9191	58274	49861	72249	69864	735697	728554	555574	562351	120061	73516	1463159	1451474	216367	3131000
17	Davanagere	15957	15940	11691	15942	16324	8334	54101	53396	79783	79119	697251	705270	519547	532530	191443	102138	1382581	1402579	313606	3098766
18	Bidar	13603	13863	11377	22582	22945	16688	73134	67095	87228	84566	739487	763567	487422	510187	91571	77042	1423456	1462223	196678	3082357
19	Kolar	14829	15154	13647	17450	18117	19097	55059	51969	76029	72652	721446	749605	452125	470806	180689	127956	1336938	1378303	341389	3056630
20	Haveri	9738	9896	8655	9052	9503	8377	59515	59135	76738	73309	727691	729944	460303	471123	110618	75504	1343037	1352910	203154	2899101
21	Koppal	10231	10362	11053	12268	12633	12459	67181	66478	84049	82424	626367	620249	355355	366327	191718	87444	1155451	1158473	302674	2616598
22	Uttar Kannada	15452	15546	13320	11067	11391	9312	44645	44058	57304	56262	575176	578167	472848	482314	126743	95005	1176492	1187738	244380	2608610
23	Udupi	24295	24328	18844	7315	7576	6848	35901	35876	49360	48949	510567	506794	463453	463221	131171	144106	1090891	1086744	300969	2478604
24	Chikkaballapur	9716	9917	8897	10768	11064	8790	44788	43144	59062	58221	546696	546235	417613	425193	173845	91915	1088643	1093774	283447	2465864
25	Yadgir	6254	6430	6406	17768	17807	12717	63198	52336	63323	58141	529584	547730	290148	306055	177786	59190	970275	988499	256099	2214873
26	Ramanagara	9262	9591	9081	12907	13415	13417	34080	31281	40079	38584	450321	462543	357847	365579	126377	119443	904496	920993	268318	2093807
27	Bangalore Rural	11353	11615	9584	17598	18578	15751	39917	37789	41381	40383	512745	551581	297282	297661	131187	50390	920276	957607	206912	2084795
28	Chikamagalur	10132	10313	8318	7874	8245	4869	33889	33572	42409	42140	423005	435019	379069	383927	119363	74372	896378	913216	206922	2016516
29	Gadag	10367	10521	9149	8980	9231	7015	41930	38755	59182	57720	487361	480136	313442	317527	78801	61546	921262	913890	156511	1991663
30	Chamarajanagar	7991	8109	7035	7016	7221	6382	30428	28833	32325	31739	427923	419710	351584	357579	106376	91480	857267	853191	211273	1921731
31	Kodagu	6341	6354	5757	4802	4893	4362	18509	18332	24318	23408	221004	228711	180312	182670	61025	40724	455286	464368	111868	1031522
	Total	766595	766875	533508	946319	949198	598044	2324668	2150085	2814839	2713215	29384554	29526239	18919609	19214045	5738377	3596290	55156584	55319657	10466219	120942460









	Districtwise Abstract of COVID-19											
SI. No	District Name	Today's Positives	Total Positives	Today's Discharges	Total Discharges	Total Active Cases	Today's Reported Covid Deaths	Total Covid Deaths	Death due to Non-Covid reasons#			
1	Bagalakote	0	41207	0	40838	0	0	369	0			
2	Ballari	0	117392	0	115587	16	0	1787	2			
3	Belagavi	1	101823	0	100808	7	0	1006	2			
4	Bengaluru Rural	0	80371	0	79457	2	0	912	0			
5	Bengaluru urban	44	1876712	21	1858472	1249	0	16990	1			
6	Bidar	0	30055	0	29631	0	0	420	4			
7	Chamarajanagara	0	44377	0	43838	0	0	528	11			
8	Chikkaballapura	0	56172	0	55706	3	0	462	1			
9	Chikkamagaluru	3	58081	0	57671	3	0	407	0			
10	Chitradurga	0	46593	0	46351	0	0	242	0			
11	Dakshina Kannada	0	137192	0	135329	1	0	1852	10			
12	Davanagere	nagere 1 58173		0	57544	1	0	628	0			
13	Dharwada	0	86392	86392 0		1	0	1409	7			
14	Gadag	0	30696	0	30357	0	0	339	0			
15	Hassana	1	145824	0	0 144511		0	1309	2			
16	Haveri	0	27226	0	26552	0	0	674	0			
17	Kalaburagi	0	77653	0	76760	2	0	891	0			
18	Kodagu	0	50857	0	50502	0	0	354	1			
19	Kolara	1	64192	1	63524	1	0	667	0			
20	Koppala	0	41585	0	41040	1	0	544	0			
21	Mandya	1	102446	0	101732	2	0	712	0			
22	Mysuru	2	233979	1	231400	7	0	2572	0			
23	Raichuru	0	46321	0	45952	0	0	369	0			
24	Ramanagara	0	31320	0	30969	2	0	349	0			
25	Shivamogga	0	84651	1	83503	2	0	1145	1			
26	Tumakuru	1	160876	0	159652	1	0	1223	0			
27	Udupi	0	96450	0	95899	1	0	550	0			
28	Uttara Kannada	1	72040	0	71219	2	0	819	0			
29	Vijayapura	0	41232	0	40709	1	0	522	0			
30	Yadagiri	0	30025	0	29814	0	0	211	0			
31	Others*	0	36	0	33	0	0	3	0			
	Total	56	4071949	24	4030335	1307	0	40265	42			

 $<sup>{\</sup>bf ^{ 0} thers\ include\ Cases\ of\ other\ States\ and\ International\ Quarantined\ Passengers.}$  #Cumulative total of Non COVID deaths reported till today.}









# Annexure – I

	Today's Discharges									
Sl.No	District Name	Total	Patient Number*							
1	Bagalakote	0	0							
2	Ballari	0	0							
3	Belagavi	0	0							
4	Bengaluru Rural	0	0							
5	Bengaluru Urban	21	4128034 4128035 4128023 4128028 4128029 4128036 4128037 4128039 4128041 4128042 4128045 4128047 4128048 4128052 4128194 4128195 4128225 4128228 4128219 379578 1458407							
6	Bidar	0	0							
7	Chamarajanagara	0	0							
8	Chikkaballapura	0	0							
9	Chikkamagaluru	0	0							
10	Chitradurga	0	0							
11	DakshinaKannada	0	0							
12	Davanagere	0	0							
13	Dharwada	0	0							
14	Gadag	0	0							
15	Hassana	0	0							
16	Haveri	0	0							
17	Kalaburagi	0	0							
18	Kodagu	0	0							
19	Kolara	1	4128212							
20	Koppala	0	0							
21	Mandya	0	0							
22	Mysuru	1	4128254							
23	Raichuru	0	0							
24	Ramanagara	0	0							
25	Shivamogga	1	4128024							
26	Tumakuru	0	0							
27	Udupi	0	0							
28	Uttara Kannada	0	0							
29	Vijayapura	0	0							
30	Yadagiri 	0	0							
	Total	24								


<sup>\*</sup> Patient numbers are State P Code

## Annexure – 2

No COVID-19 Death reported today.









Page **6** of **6**